


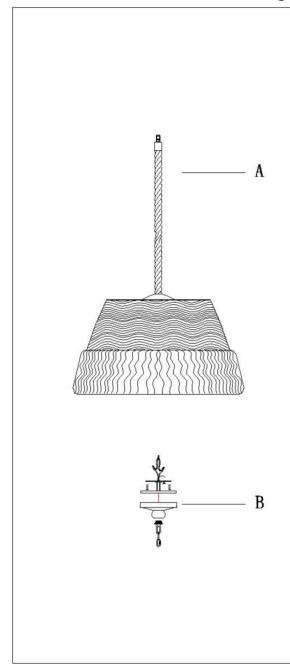
PRODUCT NAME Olde World ITEM NUMBER: 39600HP

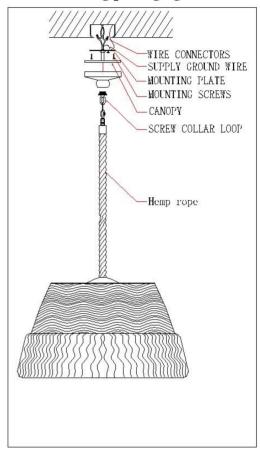
Please consult your electrician for hanging fixtures and wiring.



Bulb (not included): 1 x 60W MB Incandescent

## Locate all hardware & components before discarding packaging





- 1. Remove Mounting Plate from fixture and install to electrical box.
- 2. Install Top Loop to Center Stem (A) and attach appropriate amount of Chain to Loop to achieve desired mounting height. Thread wire through every 3rd loop of chain.
- 3. Remove ring from loop and slide down chain. Place canopy onto chain and let slide to top of fixture. Install nipple and cross bar into top of chain loop.
- 4. Wire fixture to wires in outlet box. Copper wire is for Ground. Pull canopy through chain and use Screw Collar Loop to tighten securely.
  4. Install Candelabra base Light Bulb.