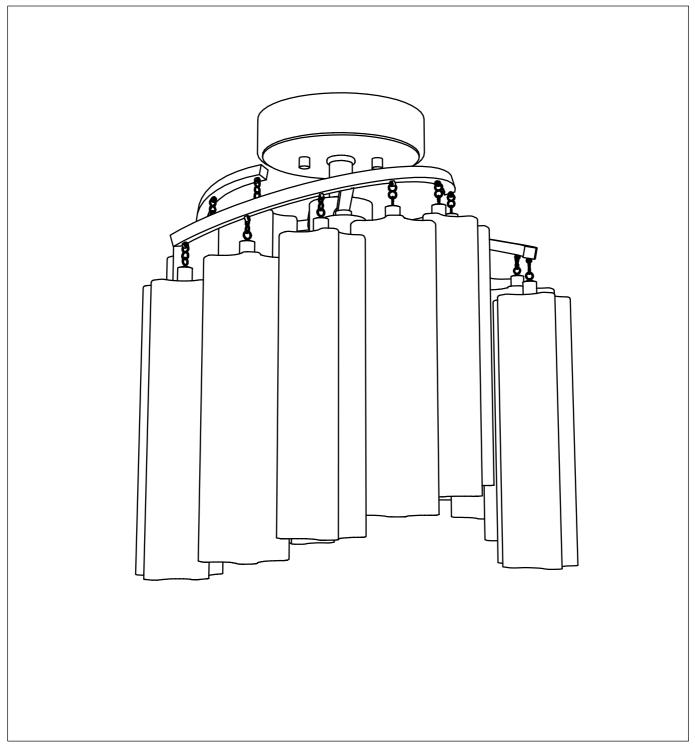


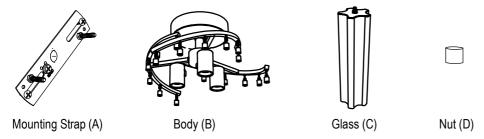
PRODUCT NAME: VICTORIA ITEM NUMBER: 39570WFLGS

## Please consult your electrician for hanging fixture and wiring.

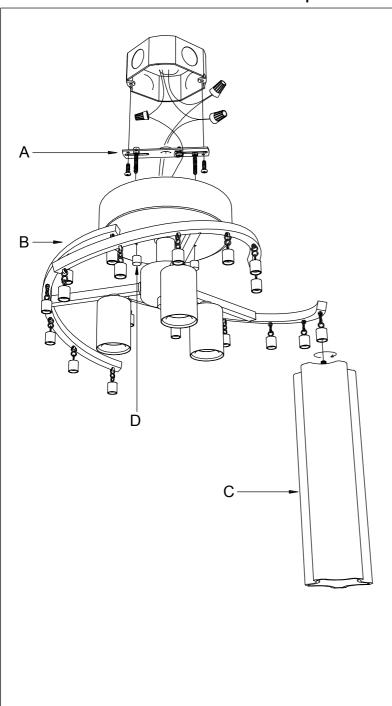


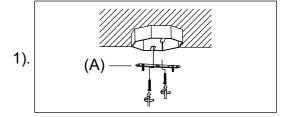
E27 3X60W

## IMPORTANT: Turn off the power at the main fuse or circuit breaker box before starting installation.

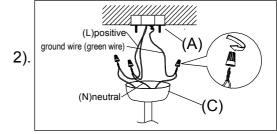


## Locate all hardware & components before discarding packaging

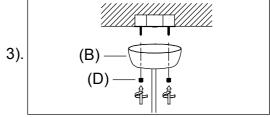




Step.1: Remove mounting bracket (A) from fixture and install to electrical box.



Step.2: Wire fixture to wires in outlet box. Green wire is for Ground.



Step.3: Install body (B) to bracket (A) and secure with nut (D) . Screw glass (C) to the coupling. Install light bulb.