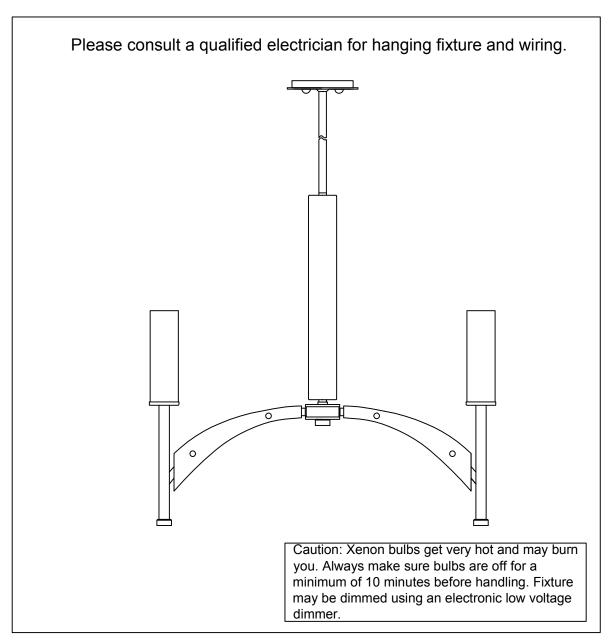


PRODUCT NAME: Merge 6 Light Pendant Deformed Balls

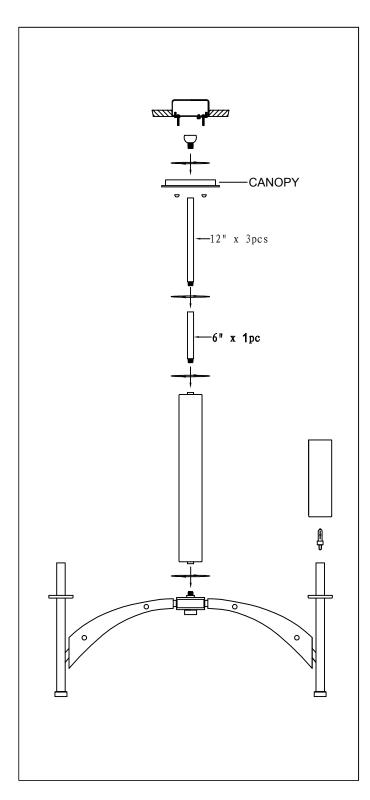
ITEM NUMBER: 39516

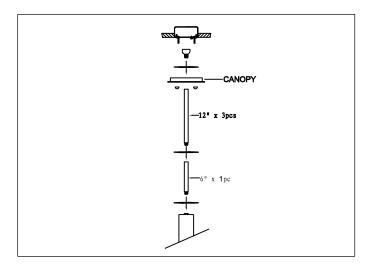


Bulb (included): 6*40W G9 Bulbs

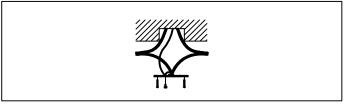
IMPORTANT: Turn off the power at the main fuse or circuit breaker box before starting installation

Locate all hardware & components before discarding packaging

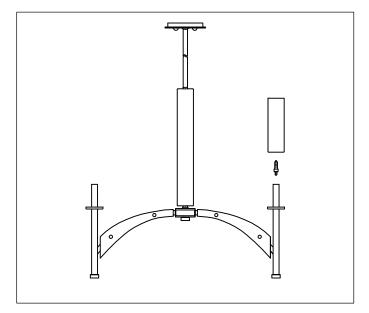




- 1. Remove mounting bracket from fixture and install to electrical box
- 2. Run wire through stems and combine stem lengths to meet desired mounting height.



3. Wire fixtures to wires in outlet box. Copper wire is for grounding.



- 4. Install max 40W G9 bulbs.
- 5. Add candle covers. Run glass over candle cover.

Cleaning & Care: Clean with soft cloth and a mild detergent. Do not use abrasive cleaner