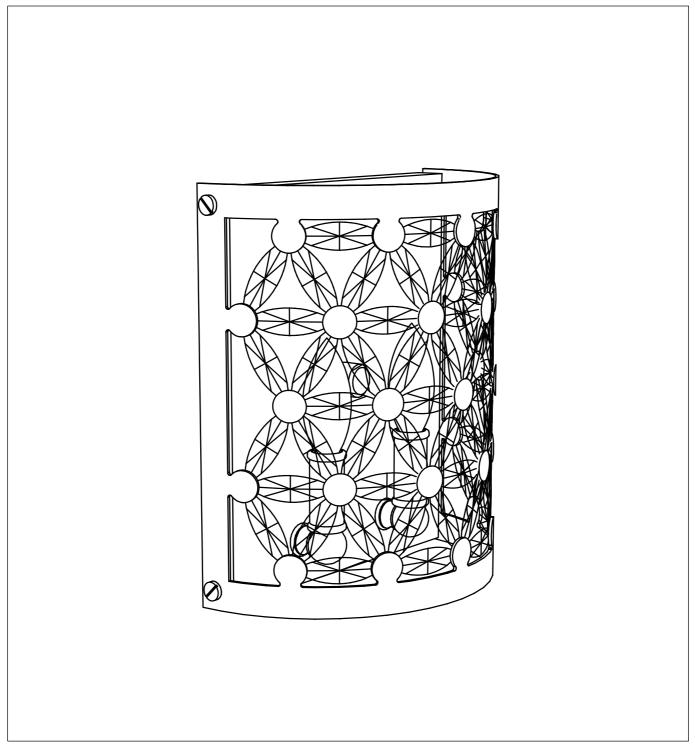


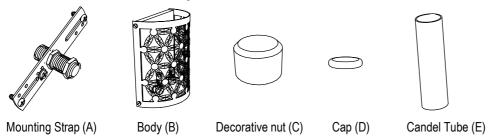
PRODUCT NAME: CASSIOPAIA 2LT WALL SCONCE

ITEM NUMBER: 39503BCPN

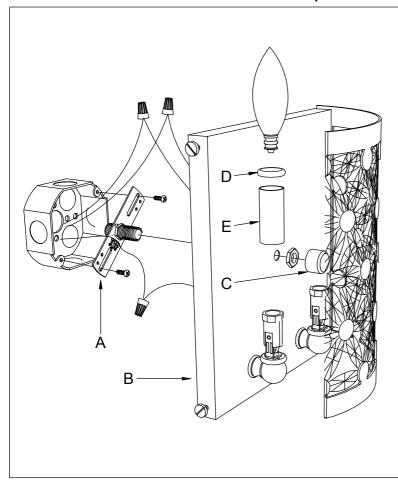
Please consult your electrician for hanging fixture and wiring.

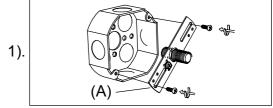


IMPORTANT: Turn off the power at the main fuse or circuit breaker box before starting installation.

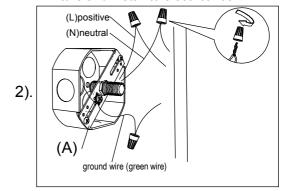


Locate all hardware & components before discarding packaging

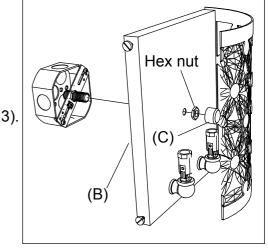




Step.1: Remove mounting bracket (A) from fixture and install to electrical box.



Step.2: Wire fixture to wires in outlet box. Silver & Copper wire is for Ground.



Step.3: Install body (B) to the outlet box and secure with hex nut and Decorative nut (C). Place the Candle Tube (E) and Cap (D) onto the socket, Install light bulb.