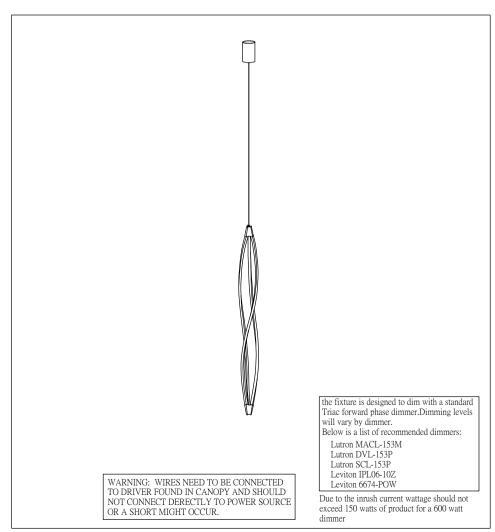


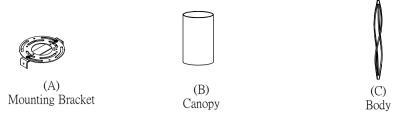
PRODUCT NAME: Cyclone ITEM NUMBER: E41392-11MW

Please consult your electrician for hanging fixture and wiring.

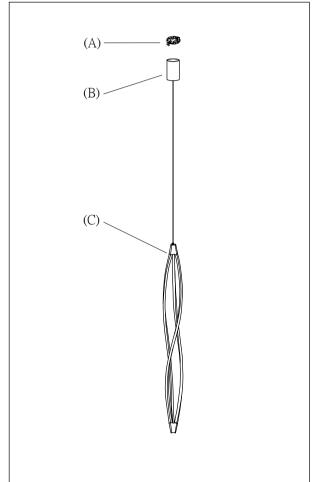


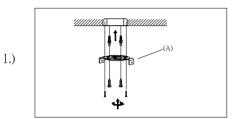
23W LED

MADE IN CHINA Page 1 of (2) $IMPORTANT: Turn\ off\ the\ power\ at\ the\ main\ fuse\ or\ circuit\ breaker\ box\ before\ starting\ installation$

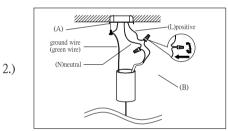


Locate all hardware & components before discarding packaging

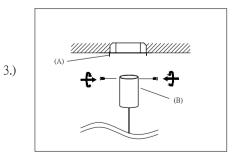




Step.1: Remove Bracket (A) from fixture and install to electrical box.



Step.2: Wire fixture to wires in outlet box. Install Green wire to Ground Screw.



Step 3: Adjust wire length to desired hanging height. Install Canopy (B) to Bracket (A) and tighten screws at the ends of canopy to secure.

Cleaning & Care:

Clean with soft cloth and a mild detergent. Do not use abrasive cleaner.

Page 2 of (2)