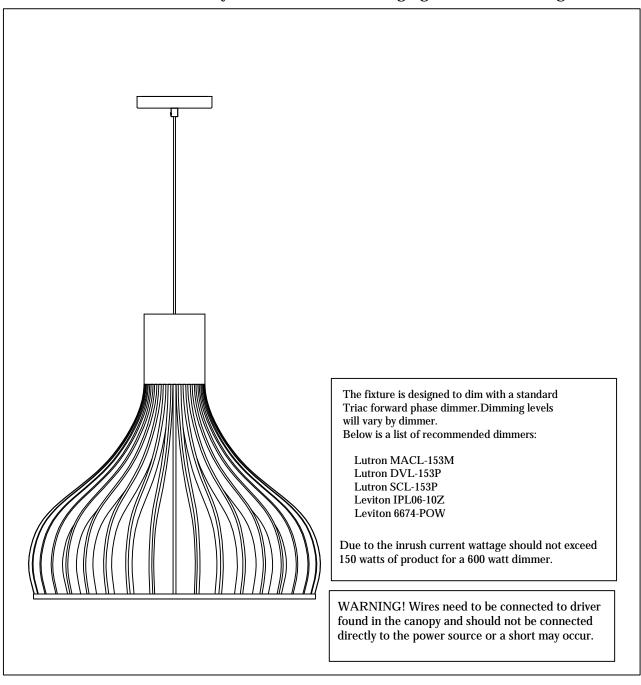


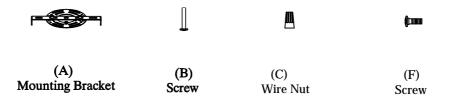
PRODUCT NAME:Turbo LED Pendant

ITEM NUMBER: E24568-75PC

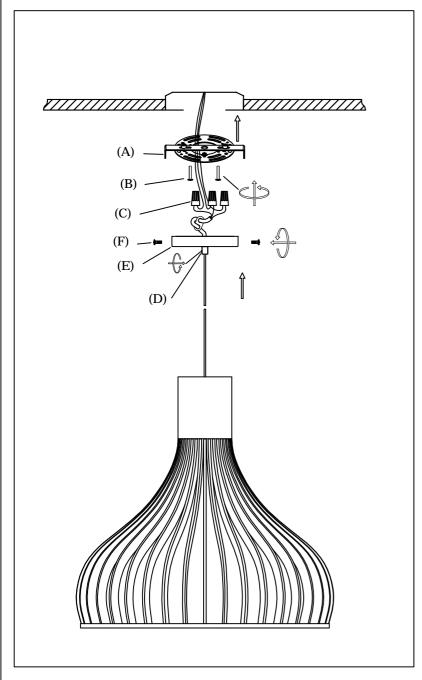
Please consult your electrician for hanging fixture and wiring.

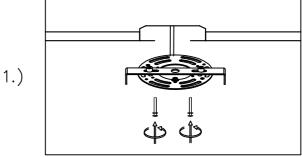


IMPORTANT: Turn OFF the power at the main fuse or circuit breaker box before starting installation

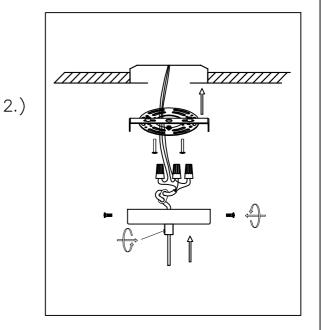


Locate all hardware & components before discarding packaging





Step.1: Remove mounting bracket (A) from fixture and install to electrical box.



Step.2: Adjust wire length to desired mounting height, and tighten strain relief screw (D) to secure. Wire fixture to wires in outlet box. Green wire is for Ground. Install fixture to bracket and tighten screws (F) at the ends of the canopy (E) to secure.

Cleaning & Care:

Clean with soft cloth and a mild detergent. Do not use abrasive cleaner.